



Live the Sea-Doo Life

Welcome to your Sea-Doo Life

Imagine a place where the air smells like coconut and hibiscus. Where your cooler is always full, and dolphins laugh at your jokes. Where fluorescent is a fashion statement, and every day is spent flying over waves. It's not as far as it might seem. You see, that little rainbow kissed cove, that crisp, clean lake filled with bright buoys, and that warm stretch of salty sea are all real, and they're waiting. Live out your daydreams. Live the Sea-Doo Life.





Find your Sea-Doo Life

- 4 The Next Generation of Sea-Doo
- 8 Surf Life Saving Australia
- 9 Recreation Versatile and Nimble (GTI[™] Models)
- 12 Performance Powerful and Precise (RXP[®], RXT[®], GTR[™] Models)
- 16 Tow Sports Active and Bold (WAKE[™] Model)
- 20 Sport Fishing Intuitive and Clever (FISH PRO™ Model)
- 24 Touring Stylish and Comfortable (GTX[†] Models)
- 28 Rec Lite Playful and Compact (SPARK[®] Models)
- 32 Innovative Technology
- 34 Accessories and Clothing
- 36 Specifications



Our playground our responsibility

🗿 Play it safe 🛛 Ø Play it right 🛛 Ø Play it green

Learn how you can be a Responsible Rider on Sea-Doo.com/ResponsibleRider

The Next Generation of Sea-Doo

Designed for life at sea

Redesigned for how you ride, the newest Sea-Doo models including now the GTI and GTR models feature more usable space, superior stability, easy-access storage and a sound system that sings. Stretch your legs, head into rougher waters, bring more snacks, and play louder tracks this is your Sea-Doo Life, after all.

Some products may not be available or homologated in your region. Contact your dealer for more information


Sound? Check.

$Integrated.\ Blue to oth.\ Waterproof.$

Ride to the beat of your own drum with the 100W BRP Audio-Premium System. With the swipe of a finger, create the vibe you want with the industry's first manufacturer-installed, truly waterproof, and fully integrated Bluetooth[‡] audio system.

- ~ Two powerful 50-watt speakers for music clarity, even while riding.
- ~ Music will play even after engine is turned off.*
- A remote control pad on left speaker to quickly and easily change songs and volume.
- ~ You can also listen to music while riding on a SPARK with the BRP Audio-Portable System.

*Up to one hour.





Stable at its Core

At Rest. At Speed. Always Steady.

Sea-Doo offers the industry standard in stability. So whether you're parked in a cove, fishing or hauling at speed, these Sea-Doo models feel balanced and sure. Even with three on board or someone boarding, it'll stay true.

- Redesigned hull and lower center of gravity for improved stability and confidence at high and low speeds with or without passengers.
- ~ Hull is wider for improved stability at rest or boarding.





Space to Sprawl Out

Configurable. Comfortable. Groundbreaking.

With comfy, modular 3-up seating, and a useful and large swim platform, the newest design makes hanging out just as fun as riding around.

- ~ Large, flat swim platform to prep for fun or kick back for hours.
- Modular removable seating is configurable for hanging out, sunbathing or a face-to-face picnic.

Smarter Storage Space

Useful. Accessible. Functional.

All your gear is now within arm's reach. The industry's first direct-access front storage opens by simply raising the handlebar assembly*. No standing required. And extra rear storage is also possible with the secure Quick-Attach LinQ[™] System.

- Exclusive LinQ System lets you quickly and easily attach a fuel caddy, a bag, a cooler and more. Plus it can now be added to all the other models.
- ~ Large front storage is completely accessible from a seated position*.
- Glovebox features a waterproof, shockproof phone compartment
 with USB charger.**

*Only on certain models. ** USB Port available as an accessory. Standard on GTX Limited model.







RF RESCUE

Surf Life Saving Australia

culatatebrp.com.an

MORE THAN 10 YEARS SUPPORTING LIFE-SAVING ON THE BEACH.

BRP's exclusive technologies are at the heart of why Sea-Doo products deliver the most satisfying and secure experience on the water. The world's first and only intelligent Brake and Reverse (iBR) system together with the learning key that helps control the speed on beginners, offer outstanding maneuverability and safety handling. With ECO[™] mode for fuel efficiency, impressive power, and cutting-edge features, and you've got a ride that puts exhilaration into your day and your mind at ease.

These continuous innovations and the reputation on the water have made Sea-Doo the chosen brand for Surf Life Saving Australia.

Under demanding conditions, day in and day out, Sea-Doo watercraft deliver the performance and reliability required to help save lives on Australian beaches. And with ultra-low emissions throughout the line-up, our watercrafts are also helping keep Australian beaches and waterways clean.



APPROVED SURF LIFE SAVING RESCUE WATERCRAFT.

Coastal Safety & Risk Manager for Surf Life Saving Australia, Anthony Bradstreet said, "We are particularly pleased with the performance of the range of BRP products including Sea-Doo personal watercrafts, Evinrude E-TEC outboard engines, Can-Am ATVs and SSVs. Across the categories, BRP has shown their commitment to providing quality products that are safe to use and environmentally sustainable."

Image: Constraint of the secret of the sec

Sprinkle in some fun

Donuts anyone? Our all-new Sea-Doo platform redefines the way you enjoy your watercraft. Days on the water are made totally unique with revolutionary on-board experiences like a BRP Audio-Premium System, ingenious storage for greater capacity and versatility, and living room on board. Plus, you'll enjoy improved stability at rest: better fuel efficiency. Perfect for those big beach days with family and friends.

Recreation

- Standard Features

• NEW Ergolock Seat

- NEW Exclusive Quick-Attach Rear Cargo System (LinQ)
- NEW Watertight Phone Box
- NEW Larger Front Storage of 40.2 gal. (152 L)
- Intelligent Brake and Reverse (iBR[®])
- Two Additional Riding Modes: Sport and ECO®
- Robust and Lightweight Polytec™ GEN 2 Hull Material
 Handlegrips with Palm Rest
- Closed-Loop Cooling System (CLCS)

Some products may not be available or homologated in your region. Contact your dealer for more information

NEW

GTI 90 / 130 Style, Stability and Some Serious Fun





Standard Features, Plus:

 Industry leading fuel efficiency in this category with the Rotax[®] 900 ACE[™] - 90 hp Engine.



Performance

Serious Mussel

Push the limits of what you can do, where you can go, and how fast you can get there. Our three performance models are built to maximize control and precision in any condition, making them the benchmark for high performance. And for the thrill of outright acceleration, 60 mph (96 km/h) is just 3.6 seconds* on the RXT-X® RS 300. With available features like our Bluetooth Audio System and the exclusive LinQ Quick-Attach System for cargo on the GTR and RXT-X and the industry shaping T3 hull on the RXP-X, the go-anywhere, do-anything performance models can turn a typical joy ride into an adrenaline-soaked outing.



Some products may not be available or homologated in your region. Contact your dealer for more information

Performance

Standard Features



- Intelligent Brake and Reverse (iBR)
- Closed-Loop Cooling System (CLCS)
- Sport Mode for quicker accelerations • Variable Trim System (VTS)
- Speed Regulator Mode

Some products may not be available or homologated in your region. Contact your dealer for more information

NEW

GTR 230 Accessible Power and Performance

Horsepower Fuel Capacity Rider Capacity 230 hp 15.9 gal. (60 L)

3 Riders



Standard Features, Plus:

- NEW Rotax 1630 ACE 230 hp Engine
- NEW Bluetooth Audio System (Optional)
- NEW Exclusive Quick-Attach Rear Cargo System (LinQ)

- NEW Watertight Phone Box
- NEW Larger Front Storage of 40.2 gal. (152 L)
- NEW Robust and Lightweight Polytec GEN 2 Hull Material

NEW Ergolock Seat

Eclipse Black and Neon Yellow

RXT-X RS 300

Standard Features, Plus:

Bluetooth Audio System

Tilt Steering

Ergolock[™] Narrow Racing Seat

• Angled, Extended, Footwell Wedges

......

NEW California Green

Metallic and Black

Ultimate Offshore Performance Wate	rcraft
------------------------------------	--------

Horsepower Fuel Capacity 300 hp NEW 18.5 gal. (70 L)

SEN.400

Acceleration of 0-60 mph (96 km/h) in 3.6 Seconds*

· Launch Control Mode for optimal acceleration

Exclusive Quick-Attach Rear Cargo System (LinQ)

• Race-Inspired X-Sponsons for performance handling

• Direct-Access Front Storage and Watertight Phone Box

Rider Capacity

3 Riders

PREMIUM Eclipse Black

and Lava Red

RXP-X RS 300 Ultimate Racing Watercraft

Horsepower	Fuel Capacity	Rider Capacity
300 hp	15.9 gal. (60 L)	2 Riders





Standard Features, Plus:

Acceleration of 0-60 mph (96 km/h) in 3.8 Seconds*

- Ergolock System: Narrow Racing Seat and Angled Footwell Wedges
- Deep V-shaped T3 Hull™ for unmatched control and precision
- Racing Handlebar with Adjustable Riser
- Adjustable Race-Inspired Sponsons for performance handling

- X-Coloration, Graphics, Design and Gauge
- Trim Tabs



NEW California Green Metallic and Black

\bigcirc Tow Sports

Good Vibrations

Grab your wakeboard, skate, surf or anything else you can get on the water. Thanks to exclusive tow-focused features like Ski Mode, a LinQ Ski Pylon, and Board Rack, there's no other watercraft you'll want to be towed behind. Our WAKE model features our latest technology, delivering the most stable ride in the industry.



Some products may not be available or homologated in your region. Contact your dealer for more information

Tow Sports

Standard Features

- Exclusive LinQ Quick-Attach System
- for Cargo and Ski Pylon
- Removable Wakeboard Rack
- Bluetooth Audio System
- Watertight Phone Box
- Ergolock Seat
- Ski Mode for a smooth launch and stable speed
- Boarding Ladder
- Variable Trim System (VTS)
- Speed Regulator Mode and Slow Mode
- Intelligent Brake and Reverse (iBR)
- Closed-Loop Cooling System (CLCS)



Look and and the second

WAKE PRO 230

Stability, Power and Music to Tow Like a Pro

HorsepowerFuel CapacityRider Capacity230 hpNEW 18.5 gal. (70 L)3 Riders



Standard Features, Plus:

- NEW Rotax 1630 ACE 230 hp Engine
- NEW 70L Fuel Capacity
- Direct-Access Front Storage
- Tilt steering
- Fiberglass Hull



Malibu Blue and Neon Yellow

·····



() Sport Fishing

Tackle

more

For years, a collection of adventurous sport fishermen outfitted their Sea-Doo watercraft to take on all types of fishing from the deep waters and open ocean to shallow coves. Sea-Doo has designed the first and only watercraft built for fishing so even more people can experience this exciting new adventure. An industry first, the FISH PRO is a combination of excitement, versatility and passion into one complete package. Cleverly designed with intuitive features that allow you to explore all fishing locations, get closer to the action, and experience fishing like never before.

Andrew Hill Sea-Doo Brand Ambassador Instagram: @andrewhilladventurefishing





Features

1 LinQ Fishing Cooler

A rugged 13.5 gal. (51 L) cooler specially designed for fishing with a recessed work surface, four innovative rod holders, trolling slots, and tackle and bait storage.

2 Fishing Bench Seat

Designed for ease of movement from the driver position to passenger for fishing. Optimized for fishing facing sideways with increased lateral stability when combined with the angled footrests.

³ Watertight Phone Box

Shockproof smartphone storage to keep your phone protected while you ride. Also, keep your phone charged with a USB port accessory.

Trolling Mode

Slow Mode speed control to make trolling easy. Set your desired speed to one of the nine pre-set positions.

⁵ Garmin⁺ Navigation and Fish Finder

Garmin ECHOMAP^o Plus 62cv Fish Finder with a 6-inch (15 cm) screen and in-hull transducer.

• Direct Access Front Storage

A convenient bin organizer is ideal for storing quick access items like water bottles, sunscreen or a small tackle box.

7 Boarding Ladder

Boarding from the water has never been easier with the foldable boarding ladder.

⁸ Extended Rear Platform

More space for boarding and fishing while also increasing stability at rest or when carrying a full load of fish.

9 LinQAttachment Points

Two sets of attachment points for the Fishing Cooler and additional LinQ accessories, such as a small cooler to bring your lunch and a fuel caddy for your extended trip on the water.

¹⁰ Angled Gunwale Footrest

Foot supports for increased comfort and stability when fishing in rough waters.

¹¹ Stable and Predictable Hull

The ideal hull for fishing is designed for rough water confidence when riding and unmatched stability at rest.

12 NEW ROTAX 1630 ACE - 170 hp Engine

The highest horsepower, naturally aspirated engine in the lineup for optimized performance and fuel economy.



Unswayed by waves

The Sea-Doo GTX Series is the pinnacle for watercraft touring, allowing you to reach secluded destinations in comfort and style. Comfort, in the form of ergonomic, configurable seating, a large swim platform and improved stability, allowing you to lounge onboard for hours. Style, in the form of classic colors, a powerful Bluetooth Audio System and the widest array of features.

100





Some products may not be available or homologated in your region. Contact your dealer for more information

GTX 170/230

Luxurious Value and Control Always in Style

Horsepower	Fuel Capacity	Rider Capacity
NEW 170 hp or 230 hp	NEW 18.5 gal. (70 L)	3 Riders



Standard Features, Plus:

• NEW Rotax 1630 ACE - 170 hp and 230 hp Engines

.....

.....

- NEW 70L Fuel Capacity
- 26 gal. (99 L) of storage
- Bluetooth Audio System (Optional)
- Variable Trim System (VTS)



Beach Blue Metalllic

GTX LIMITED 300

The Standard for Touring Performance

Horsepower	Fuel Capacity
300 hp	NEW 18.5 gal. (70





GTX 170 / 230 Features Plus:

.....

- NEW Rotax 1630 ACE -300 hp Engine
- NEW 70L Fuel Capacity
- Bluetooth Audio System with USB Port
- Storage Bin Organizer
- Watercraft Cover
- Additional Gauge Functions: Time/Distance to Empty
- Luxury Brushed Mat Design on Swim Platform



NEW Liquid Grey Metallic and Beach Blue Metallic



Wheelies without wheels

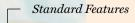
Discover the most affordable, compact, fuel-efficient and lightweight watercraft in the industry. Fun to ride and easy to tow with a small car, the SPARK is designed to make the most out of your summer on the water.

The one-of-a-kind SPARK TRIXX[™] makes pulling off tricks so easy and so much fun, you'll never want the day to end.



Some products may not be available or homologated in your region. Contact your dealer for more information

Rec Lite



Closed-Loop Cooling System (CLCS)

BRP Audio-Portable System

Bring your summer sounds with you on

and off the water with the completely detachable, 50W Bluetooth and waterproof

Audio System.

11

- Robust and Lightweight Polytec Hull Material
- Handlegrips with Palm Rest

SPARK 2UP

One-of-a-kind Fun

Horsepower	Fuel Capacity	Rider Capacity	
60 hp or 90 hp	7.9 gal. (30 L)	2 Riders	



Standard Features, Plus: • Sport Mode (with 900 ACE - 90 hp only) With iBR and Convenience Package Plus: • Intelligent Brake and Reverse (iBR) • Front Storage Bin Kit (7 gal./28 L)

Boarding Step

Licorice and Mango

.....

Vanilla and Blueberry

······

 $\langle e_{\rm E} \rangle$

SPARK 3UP

Always Have an Extra Invite

Horsepower 90 hp

Fuel Capacity 7.9 gal. (30 L) **Rider** Capacity 3 Riders



.....

.....

.....

Standard Features, Plus:

- Added Stability with Platform Extension
- Longer Seat with place for 2 adults and 1 child
- Tow Sports Capability*

With iBR and Convenience Package Plus:

- Intelligent Brake and Reverse (iBR)
- BRP Audio-Portable System (Optional)
- Front Storage Bin Kit (7 gal./28 L)
- Boarding Step

SPARK TRIXX 2UP

Playful Trickster

90 hp

Horsepower Fuel Capacity 7.9 gal. (30 L)

Rider Capacity 2 Riders

Standard Features, Plus:

- Intelligent Brake and Reverse (iBR)
- BRP Audio-Portable System (Optional only available in NZ)

·····

- Handlebar with Adjustable Riser to provide more leverage for increased rider input
- Step Wedges for more stability in different riding positions

.....

 Extended-Range Variable Trim System (VTS) and Quick, Pre-Set Positions

NEW Chili Pepper and Pear

SPARK TRIXX 3UP

Playful Trickster Ready to Tow

Horsepower	Fuel Capacity	Rider Capacity
90 hp	7.9 gal. (30 L)	3 Riders



SPARK TRIXX 2UP Features, Plus:

Added Stability with Platform Extension

- Longer Seat with place for 2 adults and 1 child
- Tow Sports Capability*
- BRP Audio-Portable System (Optional only available in NZ)

......

.....

NEW Chili Pepper and Pear



Technology

Innovative Technology





The narrow, race-inspired seat and deep knee pockets let you lock in and use your legs for better control, reducing upper body fatigue and making you feel like one with the machine.



2 Intelligent Brake and Reverse (iBR)

Recognized by the U.S. Coast Guard for improving boat safety since 2009 and now in its third generation, the industry's first Sea-Doo exclusive iBR system allows you to stop up to 160 feet (48 m)* sooner than watercraft not using a brake. With both hands on the handlebars, riders can engage forward, neutral, and reverse for stable, worry-free maneuvering at low speeds.

* Based on BRP internal testing.

Closed-Loop Cooling System

Another Sea-Doo exclusive, the Closed-Loop Cooling System (CLCS) uses coolant to keep the engine running at ideal temperatures. Unlike competitors, this technology prevents corrosive salt water and damaging debris from entering the engine, for increased reliability, longevity and peace of mind. Offered as an expensive upgrade on traditional marine inboard engines, CLCS comes standard on all Sea-Doo models.

³ Polytec

This innovative and robust material reduces the weight of the watercraft to deliver peak performance and efficiency, and makes it easy to tow with small cars. Plus, the color-in molding is more scratch-resistant than fiberglass.

Rotax Marine Engines

With unmatched high performance, superior fuel efficiency and proven reliability, Rotax marine engines continue to set the standard in the industry. Now every Sea-Doo engine features Advanced Combustion Efficiency (ACE) technology which optimizes the engine to deliver peak performance and impressive fuel efficiency.



4 Different Driving Modes

- ECO MODE: This exclusive Sea-Doo feature produces up to 46% improved fuel efficiency by automatically determining the most economical power delivery.
- SPEED REGULATOR MODE: Set it and forget it. This activity-specific mode lets you set your speed for cruising, tow sports, navigating no-wake zones and more.
- SPORT MODE: The most responsive mode that gives you the top performance from your watercraft.
- SKI MODE: Tow the perfect line, every time. The five different acceleration profiles make it easy for the driver to deliver a smooth launch and maintain a consistent pace, increasing predictability, so boarders can focus on shredding.

Accessories and Clothing

Live the Sea-Doo Life on and off the water

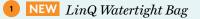
Innovative Sea-Doo riding gear and accessories are the perfect way to bring your Sea-Doo Life from water to land. Discover multiple Sea-Doo LinQ accessories that allow you to go beyond the typical boundaries. Get all the details at your local dealer or online at **store.sea-doo.com**.



Fast. Easy. Secure.

Discover a game-changer. The Quick-Attach Rear Cargo LinQ System, standard on our latest Sea-Doo platform, can be added to all the other models*. Securely attaches cargo or ski pylon in seconds and without tools, it redefines what is possible with a watercraft. Because when you can pack more, play more, ride farther and keep food and drinks cold and fresh, you no longer just go on rides, you go on adventures.



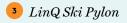


With a fully waterproof roll-top design that secures gear tightly, 10.6 gal. (40 L) of adjustable capacity, and a heavy-duty rigid plastic base, the new Watertight LinQ Bag gives you plenty of extra cargo space. Plus, for easy transportation on/off the vehicle, it features a foam lined bottom for additional protection, and integrated handle.

2 LinQ Fuel Caddy

The easy-to-pour caddy can hold 4 gal. (15 L) of fuel to explore more, and the LinQ Watertight Bag can stack on top to carry more.





With built-in grab handles for the spotter, the high-rise pylon keeps the rope out of the water and keeps the watersports going.

Some products may not be available or homologated in your region. Contact your dealer for more information



4.2 gal. (16 L) Cooler

Rigid, durable and weather-resistant, and acts as a table between reconfigured seats for on-water picnics.

5 LinQ 13.5 gal. (51 L) Cooler

Standard on FISH PRO, this larger cooler connects to any other models equipped with factory-installed LinQ System. Fishing-related features such as a storage pocket, lid with work surface, quick-attach rod holder system*, and trolling slots make it a multi-purpose accessory. *Rod holders sold separately.



• LinQ Box

A 5 gal. (19 L) rigid and durable storage box that can be easily attached. With a weather-resistant and lockable cover you will never have to worry about what's stored inside.



7 BRP Audio-Portable System

Listen to your music in, on, or off the water with this fully-submersible and removable audio system. Loaded with two 25 Watt speakers with Bluetooth Connectivity and featuring a rechargeable lithium battery and control pad for easy adjustments on or off your watercraft. Can be installed on all SPARK models since 2014.

⁸ Sea-Doo Covers

Designed and crafted with every inch of your Sea-Doo in mind to fit each model like a glove. Also, thoughtful zippered openings for storage and gas tank make it easy to access when your Sea-Doo is covered. Allow the installation of the LinQ accessories on the rear deck with the cover in place.



9 NEW Sea-Doo Life Jackets

No matter your riding style, Sea-Doo has you covered. Choose from three categories of life jackets to suit your needs: the Ultimate, the Athletic or the All-Purpose life jacket.

XPS[™] Oils and Maintenance



Engineered to get the very best out of your Sea-Doo, from ultimate performance and reliability to showroom-worthy looks. Visit **sea-doo.com/xps** to view the full line of XPS Products.

Spe	ecifications	Recrea	tion		Performance	
		NEW GTI 90	NEW GTI 130	NEW GTR 230	RXT-X RS 300 California Green Metallic/Black	RXP-X RS 300
	Available Color(s)	White/Reef Blue		Eclipse Black / Neon Yellow	Eclipse Black/Lava Red	California Green Metallic/Black
ions	Rider Capacity	3		3	3	2
ens	Weight Capacity	600 lb/272 kg		600 lb/272 kg	600 lb/272 kg	400 lb/182 kg
Dim	Fuel Capacity	15.9 gal./60 L		15.9 gal./60 L	18.5 gal./70 L	15.9 gal./60 L
Capacity and Dimensions	Storage Capacity	Total - 42.5 gal. (160.8 L) Glove Box - 2.3 gal. (8.8 L) Front Storage Bin - 40.2 gal. (152.1 L)		Total - 42.5 gal. (160.8 L) Glove Box - 2.3 gal. (8.8 L) Front Storage Bin - 40.2 gal. (152 L)	Total - 26.1 gal. (98.9 L) Glove Box - 0.8 gal. (2.9 L) Front Storage Bin - 25.3 gal. (96 L)	Total - 30.7 US gal. (116.4 L) Glove Box - 1.7 gal. (6.4 L) Front Storage Bin - 29 gal. (110 L)
apa	Length	130.6″/33	l.8 cm	130.6″/331.8 cm	135.9″/345.1 cm	135.9″/345.1 cm
0	Width	49.2"/12	5 cm	49.2"/125 cm	49.4″/125.5 cm	48.3″/122.7 cm
	Dry Weight	668 lb/303 kg	739 lb/335 kg	774 lb/351 kg	829 lb/376 kg	847 lb/384 kg
	Rotax Engine	900 ACE - 90	1630 ACE - 130	1630 ACE - 230	1630 ACE - 300	1630 ACE - 300
ы	Horsepower	90 HP	130 HP	230 HP	300 HP	300 HP
ngi	Fuel Type (min)	87 octo	ne	87 octane	91 octane	91 octane
Rotax Engine	Brake, Neutral and Reverse System	Electroni	c iBR	Electronic iBR	Electronic iBR	Electronic iBR
R_{l}	Engine Cooling	Closed-Loop Coo	oling System	Closed-Loop Cooling System	Closed-Loop Cooling System	Closed-Loop Cooling System
	Exhaust System	D-Sea-Bel™ Sound R	educing System	D-Sea-Bel Sound Reducing System	D-Sea-Bel Sound Reducing System	D-Sea-Bel Sound Reducing System
Hull	Material	Polytec - (Gen II	Polytec - Gen II	Fiberglass	Fiberglass
	Type of Gauge	4.5" Digital	Display	4.5" Digital Display	7.6" Wide Digital Display	7.6" Wide Digital Display
Gauge	Main Functions	Speedometer RPM Clock Vehicle Hour Display		Speedometer RPM Clock VTS Display Vehicle Hour Display	Speedometer RPM Clock VTS Display Top Speed & Average Speed Fuel Autonomy Distance & Time to Empty Vehicle Hour Display	Speedometer RPM Clock VTS Display Top Speed & Average Speed Fuel Autonomy Distance & Time to Empty Vehicle Hour Display
	iTC (Intelligent Throttle Control) System - Mode	Sport Mode ECO Mode		Sport Mode ECO Mode Slow Mode Speed Regulator	Sport Mode ECO Mode Slow Mode Speed Regulator Launch Control	Sport Mode ECO Mode Slow Mode Speed Regulator Launch Control
	Seat	Ergolock	Seat	Ergolock Seat	Ergolock Seat with X logo & Knee Pad	Ergolock Seat with X logo
	Direct Access Front Storage	N.A.		N.A.	Included	N.A.
	Variable Trim System (VTS)	N.A.		VTS	Extended VTS with Launch Control	VTS with Launch Control
s	Boarding Features	Boarding ladder	(Accessory)	Boarding Ladder (Accessory)	Boarding Ladder (Accessory)	Boarding Ladder (Accessory)
Features	RF D.E.S.S.™ Key	Included		Included	Included	Included
Fea	BRP Audio System	Accessory		BRP Audio-Premium System (Optional)	BRP Audio-Premium System	N.A.
	Wide-Angle Mirrors	Include	ed	Included	Included	Included
	Steering	Fixed		Fixed	Tilt X-Steering™	Racing Handlebar with Adjustable Riser
	Sponsons	Stando	rd	Standard	X-Sponsons	Adjustable
	LinQ System	Includ	ed	Included	Included	Accessory

Spe	ecifications	Tow Sports	Sport Fishing		Touring		
		WAKE PRO 230	FISH PRO 170	GTX 170	GTX 230	GTX Limited 300	
	Available Color(s)	Malibu Blue / Neon Yellow	White/Night Green	Beach Blue Met	allic/Lava Grey	Liquid Grey Metallic/Reef Blue	
ions	Rider Capacity	3	3	3	5	3	
rensic	Weight Capacity	600 lb/272 kg	600 lb/272 kg	600 lb/	′272 kg	600 lb/272 kg	
Dim	Fuel Capacity	18.5 gal./70 L	18.5 gal./70 L	18.5 gal./70 L		18.5 gal./70 L	
Capacity and Dimensions	Storage Capacity	Total - 26.1 gal. (98.9 L) Glove Box - 0.8 gal. (2.9 L) Front Storage Bin - 25.3 gal. (96 L)	Total - 39.6 gal. (149.9 L) Glove Box - 0.8 gal. (2.9 L) Front Storage Bin - 25.3 gal. (96 L) Fishing Cooler - 13.5 gal. (51 L)	Total - 26.1 gal. (98.9 L) Glove Box - 0.8 gal. (2.9 L) Front Storage Bin Kit - 25.3 gal. (96 L)		Total - 26.1 gal. (98.9 L) Glove Box - 0.8 gal. (2.9 L) Front Storage Bin Kit - 25.3 gal. (96 L)	
a p a	Length	135.9″/345.1 cm	146.8″/373.4 cm	135.9″/3	345.1 cm	135.9″/345.1 cm	
C	Width	49.4"/125.5 cm (W/O RACK)	49.4″ /125.5 cm	49.4"/1	25.5 cm	49.4″/125.5 cm	
	Dry Weight	809 lb/367 kg	858 lb/389 kg	776 lb/352 kg	805 lb/365 kg	849 lb/385 kg	
	Rotax Engine	1630 ACE - 230	1630 ACE - 170	1630 ACE - 170	1630 ACE - 230	1630 ACE - 300	
ы	Horsepower	230 HP	170 HP	170 HP	230 HP	300 HP	
ngin	Fuel Type (Min)	87 octane	87 octane	87 oc	tane	91 octane	
Rotax Engine	Brake, Neutral and Reverse System	Electronic iBR	Electronic iBR	Electro	nic iBR	Electronic iBR	
Rc	Engine Cooling	Closed-Loop Cooling System	Closed-Loop Cooling System	Closed-Loop C	ooling System	Closed-Loop Cooling System	
	Exhaust System	D-Sea-Bel Sound Reducing System	D-Sea-Bel Sound Reducing System	D-Sea-Bel Sound	Reducing System	D-Sea-Bel Sound Reducing System	
Hull	Material	Fiberglass	Fiberglass	Fiber	glass	Fiberglass	
	Type of Gauge	7.6″ Wide Digital Display	7.6" Wide Digital Display	7.6" Wide Di	gital Display	7.6" Wide Digital Display	
Gauge	Main Functions	Speedometer RPM Clock VTS Display Water Temperature Fuel Autonomy Distance & Time to Empty Vehicle Hour Display	Speedometer RPM Clock VTS Display Water Temperature Fuel Autonomy Distance & Time to Empty Vehicle Hour Display	Speedo RF Clo VTS D Fuel Autono & Time t Vehicle Ho	M isplay my Distance o Empty	Speedometer RPM Clock VTS Display Water Temperature Fuel Autonomy Distance & Time to Empt Depth Finder Vehicle Hour Display	
	iTC (Intelligent Throttle Control) System - Mode	Sport Mode ECO Mode Slow Mode Speed Regulator Ski Mode	Sport Mode ECO Mode Slow Mode/Trolling Mode Speed Regulator	Sport Mode ECO Mode Slow Mode Speed Regulator		Sport Mode ECO Mode Slow Mode Speed Regulator	
	Seat	Ergolock Seat	Ergolock Fishing Bench Seat	Ergolock Seat with Stepped Design		Ergolock Seat with Stepped Design & Knee Pad	
	Direct Access Front Storage	Included	Included	Inclu	ıded	Included	
	Variable Trim System (VTS)	VTS	VTS	VTS		VTS	
s	Boarding Features	Boarding Ladder	Boarding Ladder	Boarding	g Ladder	Boarding Ladder	
ture	RF D.E.S.S.™ Key	Included	Included	Inclu	ıded	Included	
Features	BRP Audio System	BRP Audio-Premium System	BRP Audio-Premium System (Optional)	BRP Audio-Pre (Opti	emium System onal)	BRP Audio-Premium System with USB Port	
	Wide-Angle Mirrors	Included	Included	Inclu	ıded	Included	
	Steering	Tilt	Tilt	Ti	lt	Tilt	
	Sponsons	Standard	Standard	Stan	dard	Standard	
	LinQ System	Included	Included (2 sets)	Included		Included	

Spe	ecifications		Rec L	ite		license. change weight. ers and rmance ersonal ws and
						d used under discontinue or der/passenter rofessional rid eling on your p licable local la
		SPARK 2-Up	SPARK 3-Up	SPARK TRIXX 2-Up	SPARK TRIXX 3-Up	ol Limite time to o by and ric nolude pu duct labe srve appl
	Available Color(s)	Licorice/Mango (Color only available with 900 ACE - 90) Vanilla/Blueberry	Blue Raspberry/Pear	Chili Pepper/Pear		iark of Castr right at any riding abilit s brochure in rstanding ar Always obse
si	Rider Capacity	2	3	2	3	tradem titude, titude, in this eo, and eo, and
rsio	Weight Capacity	352 lb/160 kg	450 lb/205 kg	352 lb/160 kg	450 Lb/ 205 kg	gistered tr P reserve: e, and alti depicted i ell as your onal Videc
ime	Fuel Capacity	7.9 gal./30	L	7.9 gal.	./30 L	e Han Switz B
Capacity and Dimensions	Storage Capacity	Glove Box - 0.42 g Front Storage Bin - 7 (Accessory with 900 ACE - 60 or Op	' gal. (27 L)	Glove Box - 0.4 Front Storage Bin - 7 g		nc. †GTX is a reg subsidiaries. BRP bient temperature Some pictures d ing ability, as well Guide, Instructio e common sense
paci	Length	110"/279 cm	120"/305 cm	110"/279 cm	120"/305 cm	P US I or its s, amt sories. board ts. Us,
Ca	Width	46.4"/118 c	m	46.4"/1	118 cm	in the USA by BRP US Inc. so of Camin Ltd. or rifs su general conditions, ambie to ptional accessories. St of inding or wateboarding for noting or wateboarding for inding or wateboard
		410 lb/186 kg	425 lb/193 kg			e USA Garmi al con ional : to you ated p
	Dry Weight	iBR and Convenience Package	Plus adds 13 lb (6 kg)	428 lb/194 kg	439 lb/199 kg	d in th rks of gener ct opt rition ntion nd rels
	Rotax Engine	900 ACE - 60 900 ACE - 90	900 ACE - 90	900 AC	EE - 90	distributec e trademar ner things, n may depi id your leve nd pay atte eteroraft a
ine	Horsepower	60 HP 90HP	90 HP	90	HP	Hucts are HOMAP are among oth els shown y're beyon use of wa
Eng	Fuel Type (Min)	87 octane		87 octane		s. Proc g on, a e mod areful sareful
RotaxEngine	Brake, Neutral and Reverse System	Manual Reverse Kit (Accessory with 900 ACE - 60) or Electronic iBR (Optional with 900 ACE - 90)		Electronic iBR		s affiliate Garmin al dependin ions. Som aneuvers, aneuvers, ons or imi
	Engine Cooling	Closed-Loop Cooling System		Closed-Loop C	ooling System	P or it nse. ◊ vary sondit isky m tructio
	Exhaust System	D-Sea-Bel Sound Reducing System		D-Sea-Bel Sound Reducing System		of BR er lice ce ma sting c articul he ins
Hull	Material	Polytec		Poly	tec	a demarks RP is und performan pptimal tei se, or any c for your p ollowing t
	Type of Gauge	Compact		Com	pact	s by B s by B rcraft nder of the rcraft
Gauge	Main Functions	Speedometer RPM Vehicle Hour Display		Speedo RP VTS Di	M isplay	the BRP logc of such mark sation. Wate r achieved u tittempt any rating a wate ng warmings
G_{a}				Vehicle Ho	ur Display	and t v use o g oblig umbe o not a sele ignori
	iTC (Intelligent Throttle Control) System - Mode	Sport Mode (900 ACE - 90)		Sport I	Mode	rrved. τm, « nc. and an ut incurrin ormance r nditions. D dealer whe ssult from
	Seat	Slim Seat		Slim	Seat	sis rese signation s. Perio s. Perio led co -Doo
	Direct Access Front Storage	N.A.		N./	A.). All right Bluetorth aquipment conditions or controll orized Sea
	Variable Trim System (VTS)	N.A.		Extended VTS		roducts Inc. (BRP). A ark owned by the Blu tures, models or equ e under identical coi s under ideal and/or s consult an authoris y and safely. Severe
səı	Boarding Features	Boarding Step (O	ptional)	Boarding Step (Accessory)		creational Products In red trademark owned red trates, red tras, nod models done under ide g manuvers under ide responsibly and saft responsibly and saft
Features	RF D.E.S.S.™ Key	Optional		Accessory		
Fε	BRP Audio System	Accessory	BRP Audio-Portable System (Optional)	onal) BRP Audio-Portable System (Optional only available in NZ)		Recreational F istered tradem es, designs, fea ive models dor uting maneuver tercraft. Alway drive responsit
	Wide-Angle Mirrors	Accessory	,	Accessory		rive ste
	Steering	Fixed		Adjustab	ble Riser	nbardier is a regi ompetiti ers execu Always d
	Sponsons	Standard		Stand	dard	©2019 Bombarc \$ 1 Bluetorth is a specifications, pr festing of compe wateboarders ex of your personal watercraft. Alwa
	LinQ System	N.A.	Accessory	N.A.	Accessory	©2019 \$ Bluet \$ Bluet \$ Bluet \$ Bluet \$ Bluet \$ Specific \$

EXPLORE AN ENTIRE WORLD OF ADVENTURE WITH ALL OF OUR BRP PRODUCTS. BRP.COM








SKI-DOD LYNX. SELLOD CAN-AM. ROTAX. ALUMAChapt. Manitou EVINRUDE.

Sweet days on the water

A fun, unique way to ride the waves together.







P/N: 830201175